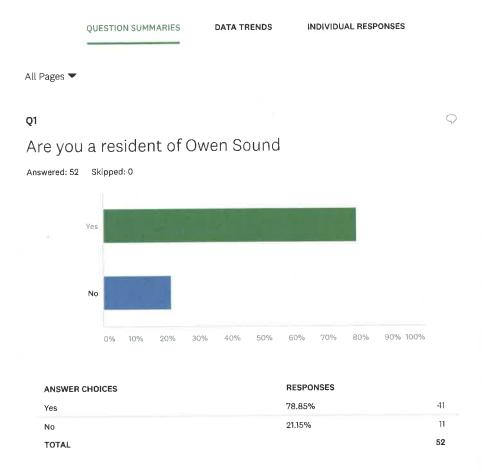
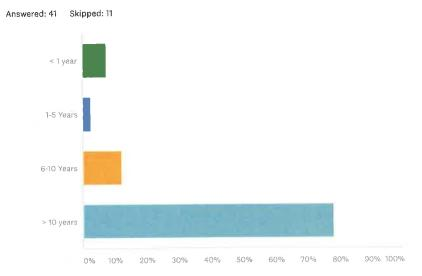




Greenwood Cemetery Master Plan Survey



Q2 How long have you lived in Owen Sound



ANSWER CHOICES

RESPONSES

7.32%

Share Link

https://www.surveymonkey.com/re COP*



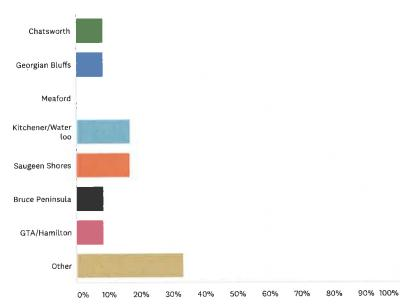
IOIAL

41

 \bigcirc

Q3 If you live outside Owen Sound, where do you live





| ANSWER CHOICES | RESPONSES | |
|--------------------|-----------|----|
| Chatsworth | 8.33% | 70 |
| Georgian Bluffs | 8.33% | # |
| Meaford | 0.00% | 0 |
| Kitchener/Waterloo | 16.67% | 2 |
| Saugeen Shores | 16.67% | 2 |
| Bruce Peninsula | 8.33% | 1 |
| GTA/Hamilton | 8.33% | 1 |
| Other | 33.33% | 4 |
| TOTAL | | 12 |

Marital Status

Answered: 52 Skipped: 0



Share Link

https://www.surveymonkey.com/re

Q4

COPY



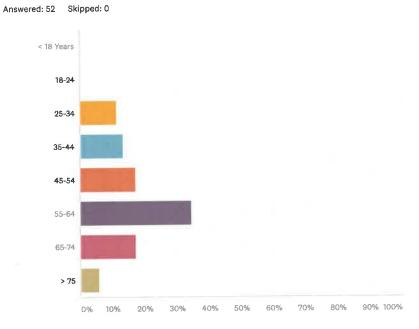


9

 \bigcirc

| ANSWER CHOICES | RESPONSES |
|---------------------------------|------------------|
| Single | 17.31% 9 |
| Married or domestic partnership | 76.92% 40 |
| Other | 5.77% 3 |
| TOTAL | 52 |

Q5 Age group (for the person completing the survey)?



| ANSWER CHOICES | RESPONSES | |
|----------------|-----------|----|
| < 18 Years | 0.00% | 0 |
| 18-24 | 0.00% | 0 |
| 25-34 | 11.54% | 6 |
| 35-44 | 13.46% | Ž |
| 45-54 | 17.31% | 9 |
| 55-64 | 34.62% | 18 |
| 65-74 | 17.31% | 9 |
| > 75 | 5.77% | 3 |
| TOTAL | | 52 |



Answered: 52 Skipped: 0



Share Link

https://www.surveymonkey.com/re





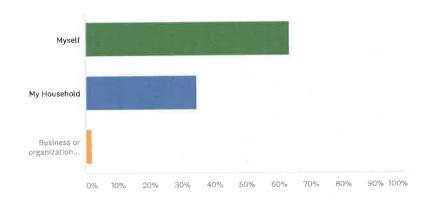






Who are you completing the survey on behalf of?

Answered: 52 Skipped: 0

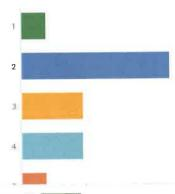


| ANSWER CHOICES | | RESPON | SES |
|---|-----------|--------|-----|
| Myself | | 63.46% | 33 |
| My Household | | 34.62% | 18 |
| Business or organizationCan you tell us what organization or type of business you are representing (eg. Service club, funeral home) | Responses | 1.92% | 1 |
| TOTAL | | | 52 |

Q8

How many people live in your household?

Answered: 52 Skipped: 0



Share Link

https://www.surveymonkey.com/re





)% 10% 20% 30% 40% 50% 60% 70% 80% 90% 100%

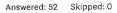
| SIGN | UP | FRE | E | |
|------|----|-----|---|----|
| | | | _ | ") |

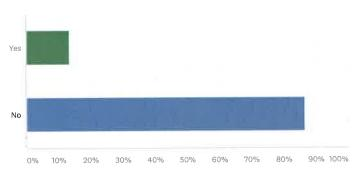
| ANSWER CHOICES | RESPONSES | |
|----------------|-----------|----|
| 1 | 7.69% | 4 |
| 2 | 46.15% | 24 |
| 3 | 19.23% | 10 |
| 4 | 19.23% | 10 |
| 5 | 7.69% | 4 |
| 6+ | 0.00% | 0 |
| TOTAL | | 52 |

Q9

 \Diamond

Are you a current internment rights holder at Greenwood Cemetery?





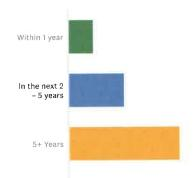
| ANSWER CHOICES | RESPONSES | |
|----------------|-----------|----|
| Yes | 13.46% | 7 |
| No | 86,54% | 45 |
| TOTAL | | 52 |

Q10

9

Are you considering purchasing internment rights at Greenwood Cemetery?

Answered: 52 Skipped: 0



Share Link

https://www.surveymonkey.com/re

COPY

52 responses

5/15





52

9

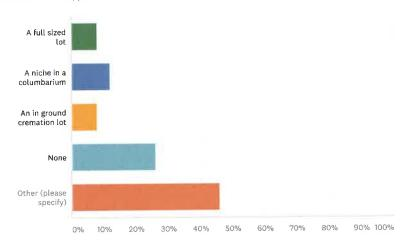
 \bigcirc



on I am interested in



TOTAL



| ANSWER CHOICES | | RESPONSES | |
|----------------------------|-----------|-----------|----|
| A full sized lot | | 8.00% | 4 |
| A niche in a columbarium | | 12.00% | 6 |
| An in ground cremation lot | | 8.00% | 4 |
| None | | 26.00% | 13 |
| Other (please specify) | Responses | 46.00% | 23 |
| TOTAL | | | 50 |

Q12

How often do you visit Greenwood Cemetery?

Answered: 49 Skipped: 3



Share Link

https://www.surveymonkey.com/re

COPY



U% 1U% 2U% 3U% 4U% 5U% 6U% /U% 8U% 9U% 1UU%



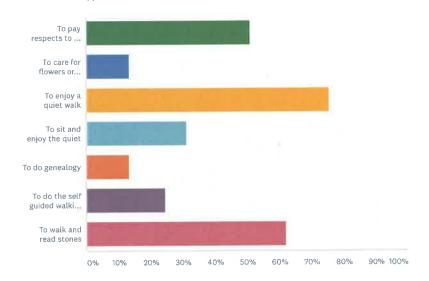
RESPONSES ANSWER CHOICES 10.20% 5 Never 2.04% 1 Daily 5 10.20% Once a week 10.20% 2 x month 33 67.35% Less than once a month 49 TOTAL

Q13

 \bigcirc

Please tell us about how you use the Cemetery? (check all that apply)

Answered: 45 Skipped: 7



| ANSWER CHOICES | RESPONSES | |
|---|-----------|----|
| To pay respects to a loved ones grave | 51.11% | 23 |
| To care for flowers or other items at a grave | 13.33% | 6 |
| To enjoy a quiet walk | 75.56% | 34 |
| To sit and enjoy the quiet | 31.11% | 14 |
| To do genealogy | 13.33% | 6 |
| To do the self guided walking tour | 24.44% | 11 |
| To walk and read stones | 62.22% | 28 |
| Total Respondents: 45 | | |

Q14

9

Is there a service or amenity that is missing from Greenwood Cemetery?

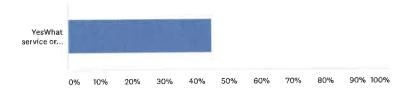
Answered: 47 Skipped: 5

https://www.surveymonkey.com/re

COPY







| ANSWER CHOICES | | RESPON | SES |
|---|-----------|--------|-----|
| No | | 55.32% | 26 |
| YesWhat service or amenity would you like to see (if more than one, list in order of priority.) | Responses | 44.68% | 21 |
| TOTAL | | | 47 |

Is there a barrier or something that prevents you from using Greenwood Cemetery?

Answered: 27 Skipped: 25

No. But there is no plans for natural burial.

3/29/2019 10:17 AM

lack of natural burial

3/28/2019 11:35 PM

No

3/28/2019 5:20 PM

no. I have just not given this topic much thought

3/28/2019 5:05 PM

Q16

The grounds at Greenwood and public spaces are well maintained?

Answered: 46 Skipped: 6



Share Link

https://www.surveymonkey.com/re







| ANSWER CHOICES | RESPONSES | |
|----------------|-----------|----|
| Yes | 91.30% | 42 |
| No | 0.00% | 0 |

8.70%

Q17

Sometimes

TOTAL

 \bigcirc

46

SIGN UP FREE

What could the City do to improve the level of grounds maintenance?

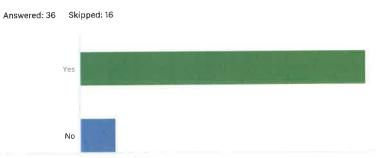
Answered: 17 Skipped: 35

Provide area for natural burial. 3/29/2019 10:17 AM i am not sure 3/28/2019 5:05 PM 3/28/2019 1:40 PM NA 3/28/2019 8:31 AM

Q18

9

I find the customer service at Greenwood Cemetery has met my expectations?



Share Link

https://www.surveymonkey.com/re



ANSWER CHOICES RESPONSES 88.89% 32

11.11% 4. No TOTAL

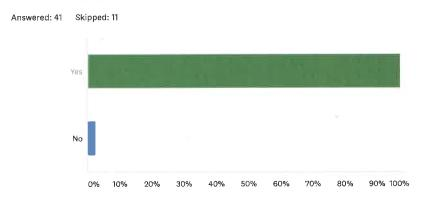
Q19 \bigcirc

Is there anything we could offer in terms of the administration and customer service that would improve your experience?

Answered: 17 Skipped: 35

No 3/28/2019 5:20 PM I have never had to use the services at the cemetary. So it is not appropriate to reply YES to #17. 3/28/2019 5:06 PM Have had any contact with the cemetery. 3/28/2019 1:41 PM No 3/1/2019 6:26 PM

Q20 Are the hours for the office sufficient?



ANSWER CHOICES

RESPONSES

97.56%

40

Share Link

https://www.surveymonkey.com/re

Yes

52 responses

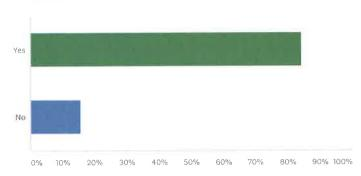
SIGN UP FREE



9

I like the option of having an internment service on a weekend or holiday?

Answered: 38 Skipped: 14



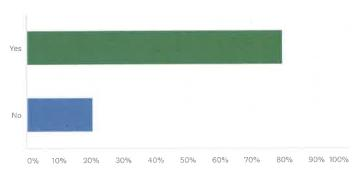
| ANSWER CHOICES | RESPONSES | |
|----------------|-----------|----|
| Yes | 84.21% | 32 |
| No | 15.79% | 6 |
| TOTAL | | 38 |

Q22

9

I think that year round internment/inurnments best meet the needs of families?

Answered: 39 Skipped: 13



| ANSWER CHOICES | RESPONSES | |
|----------------|-----------|----|
| Yes | 79.49% | 31 |
| No | 20.51% | 8 |
| TOTAL | | 39 |

Q23

 \bigcirc

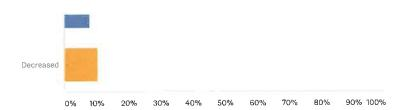
I would like to see the size of markers

Answered: 38 Skipped: 14

Share Link https://www.surveymonkey.com/re

COPY

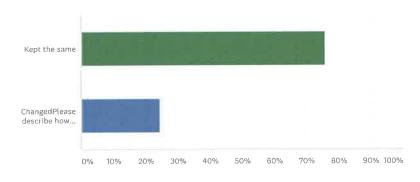




| ANSWER CHOICES | RESPONSES | |
|----------------|-----------|----|
| Kept the same | 81.58% | 31 |
| Increased | 7.89% | 3 |
| Decreased | 10.53% | 4 |
| TOTAL | | 38 |

I would like to see the rules regarding shrubs and flowers

Answered: 37 Skipped: 15

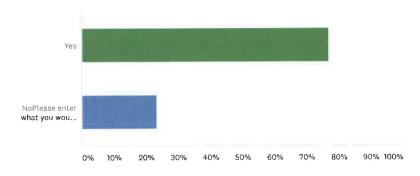


| ANSWER CHOICES | | RESPONSES | |
|----------------------------------|-----------|-----------|----|
| Kept the same | | 75.68% | 28 |
| ChangedPlease describe how below | Responses | 24.32% | 9 |
| TOTAL | | | 37 |

Q25

Generally, I would say: These are appropriate

Answered: 43 Skipped: 9



Share Link https://www.surveymonkey.com/re

COPY

SIGN UP FREE

9

9



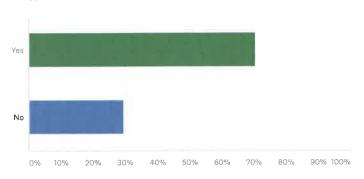
9

Q26

TUTAL

I would like to see more columbaria niches added to the Cemetery?

Answered: 34 Skipped: 18

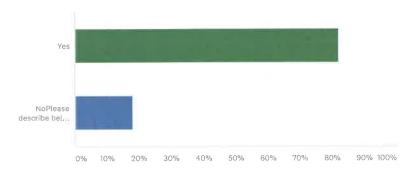


| ANSWER CHOICES | RESPONSES | |
|----------------|-----------|----|
| Yes | 70.59% | 24 |
| No | 29.41% | 10 |
| TOTAL | | 34 |

Q27

Are the Cemetery's buildings well maintained?





| ANSWER CHOICES | | RESPONSES | |
|--|-----------|-----------|----|
| Yes | | 82.05% | 32 |
| NoPlease describe below what you would like to see improved. | Responses | 17.95% | 7 |
| TOTAL | | | 39 |

Q28

 \Diamond

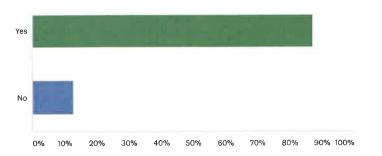
 \bigcirc

The Chapel building has sat unused for several years and the inside of the building was stripped several years ago.

13/15

Share Link

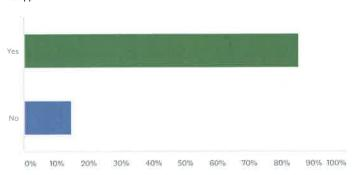




| ANSWER CHOICES | RESPONSES | |
|----------------|-----------|----|
| Yes | 87.18% | 34 |
| No | 12.82% | 5 |
| TOTAL | | 39 |

Council has considered renovating the space to include an indoor columbarium. The walls could be lined with columbarium niches. Do you support this idea?

Answered: 41 Skipped: 11

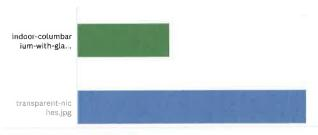


| ANSWER CHOICES | RESPONSES | |
|----------------|-----------|----|
| Yes | 85.37% | 35 |
| No | 14.63% | 6 |
| TOTAL | | 41 |

Q30

If yes, what type of columbarium do you prefer?





Share Link https://www.surveymonkey.com/re

COPY

52 responses

SIGN UP FREE

 \bigcirc




| ANSWER CHOICES | RESPONSES | |
|----------------|-----------|----|
| | 28.57% | 10 |
| 0.00 | 71.43% | 25 |
| TOTAL | | 35 |

Q31

What other uses would you like to see considered for this space?

Answered: 15 Skipped: 37



Powered by SurveyMonkey

Check out our sample surveys and create your own now!